


The 20 Minute Secret

LAND AN INTERVIEW WITH YOUR DREAM COMPANY If you follow this one technique, you'll double the likelihood a real person will actually look at your resume. It's super simple and uses things you've already got on your phone or computer.

The best part – it takes 20 minutes or less!



In today's job market, you're not only competing against other candidates, you're competing against software designed to narrow down the people who receive an invitation to interview.





Step 1:

Apply for the job.



Step 2:

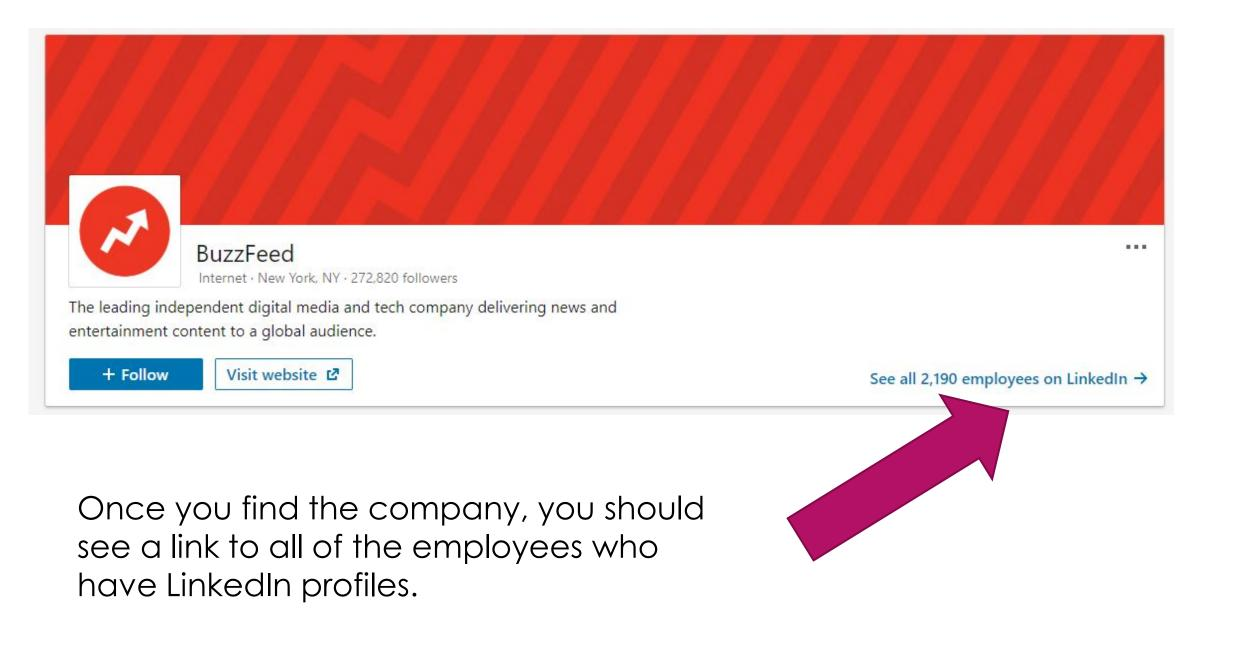
Log in to your LinkedIn Account.



Step 3:

Search for the company you just applied with.



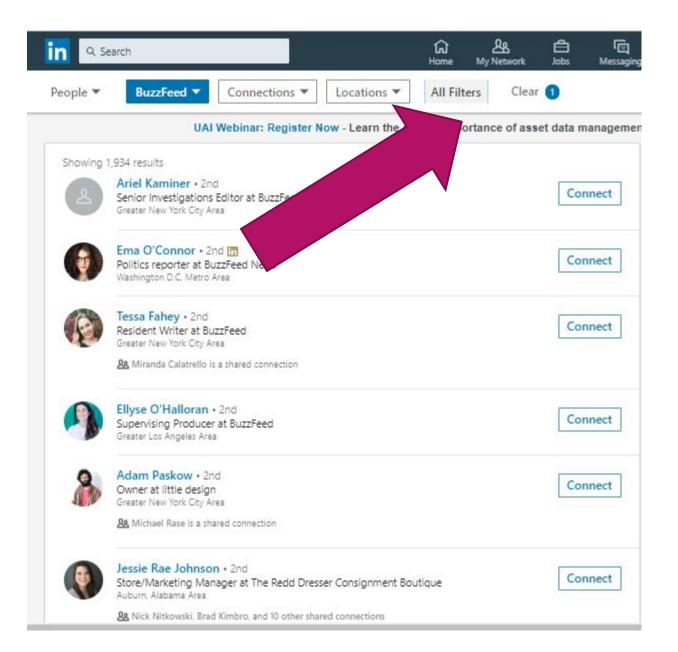




Step 4:

Click on the link of employees.

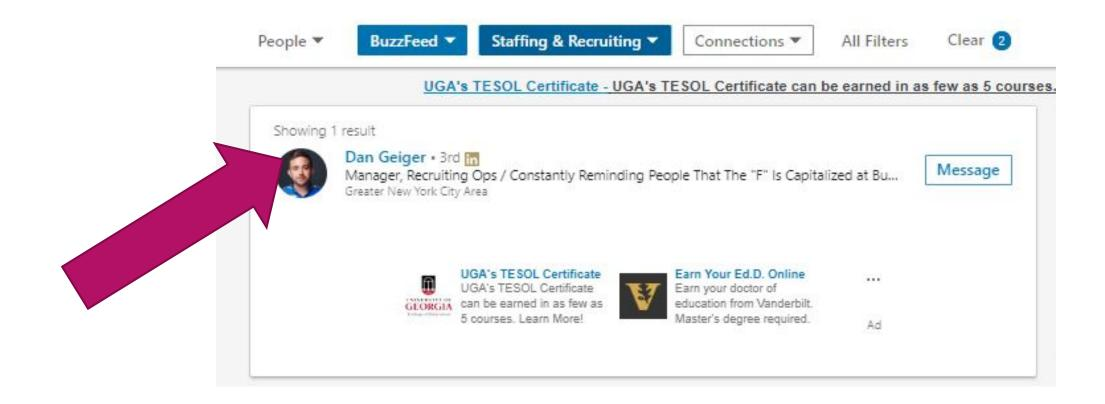
Once you see the employees, you'll want to click the "All Filters" function located at the top of the page.



All people filters			Clear 2	Cancel Ap
3rd+		Greater New York City Area	Concerning on Annalise	nd Years of Experience.
		Greater Los Angeles Area		
		United Kingdom	Try for t	liee
		London, United Kingdom		
Current companies	Past companies	Industries		
Add a current company	Add a previous company	Add an industry		
BuzzFeed	BuzzFeed	Internet		
Google	NBCUniversal Media, LUS	Marketing & Advertising		
LinkedIn	Viacom	Entertainment		
Amazon	HuffPost	Online Media		
Microsoft	VICE Me	Media Production		
Profile language		Contact interests		
English	Add a school	Probono consulting and		
Spanish	New York University	volunteering		

Next select the area under "industries" that closest matches the position you applied for. If nothing does, choose marketing, since most recruiter positions are in this area too.





Next select the area under "industries" that closest matches the position you applied for. If nothing does, choose marketing, since most recruiter positions are in this area too.



Step 5:

Find 2-5 people you can directly reach out to.

